Arundel Twin

Traditional beauty with all the frills of modern day living

MULTINA SOLO

E FINI



Stately-Albion have now produced the most tasteful classically designed home in today's market.

Indulgent, spacious, splendid are all words you can apply to The Arundel.

From the moment you enter this superb leisure home you will be awed by the fully vaulted ceiling which continues into the glass gable. The front of your new leisure lodge is almost all glass and incorporates a walk in bay and French doors. Natural wooden blinds are fitted throughout the Arundel which are draped with natural muslin curtains. The home has an almost New England feel to it with a wooden floor to the kitchen diner and has a fine selection of freestanding oak furniture for you to enjoy.

Throughout the rest of your new lodge we have fitted a deep pile shag carpet.

The kitchen is practical yet stylish. The predominant theme is cream, and we have introduced feature doors for you to select in the colour of your choice. This is followed into the open plan lounge, where with the feature colour chair to compliment your kitchen perfectly fits into your chosen colour scheme.

The fully tiled bathroom has the quality and style that you have come to expect from Europe's most experienced manufacturer.

The master bedroom is inviting and luxurious. With a walk in wardrobe and adjoining en suite, we have included everything that you could require in your private space.

Your guest's have not been neglected. They too have a walk in wardrobe in their opulent bedroom, you have the choice of either a twin or double room.

Seeing is believing, we believe that the Arundel is one of the best choices you can make in which to spend your leisure time.



Superb fully vaulted ceiling which continues into the glass gable.



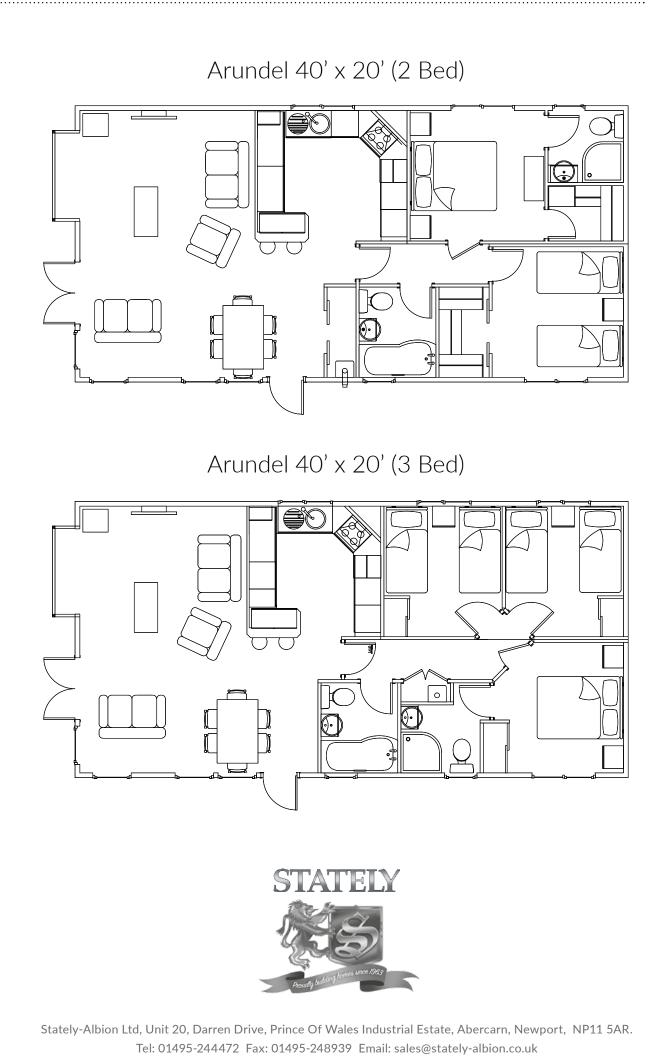












Luxury...style...comfort

www.stately-albion.co.uk

Arundel Single

0

0

0

Endless peace and tranquility, surrounded by luxurious decor.

ю

(P)



It was only a matter of time, that following the introduction of the stunning Arundel 20' wide, a single 12', 13' or 14' wide version would follow.

Our team of design experts have taken the unique features of its 'big brother' and cleverly incorporated them into this single version. Stunning full height floor to ceiling windows to both front and side elevations, combine perfectly with the awesome glazed gable section and fully vaulted ceilings to provide an abundance of light and space.

The interior specification of this vastly superior lodge mirrors that of its bigger brother using the same range of top quality fixtures and fittings. Its two tone contemporary kitchen adds colour to the open plan lounge/kitchen/diner. A coordinated splash of colour with an armchair or merely a few scatter cushions completes the picture.

The main bathroom offers the very best of fittings, with a superb selection of matching ceramic tiles. Both bedrooms are immaculately appointed, with a wide selection of matching fabrics, bed throws.

If you are looking for a top of the range leisure home - look no further!



The needs of Stately-Albion's customers were paramount when this beautiful home was created.





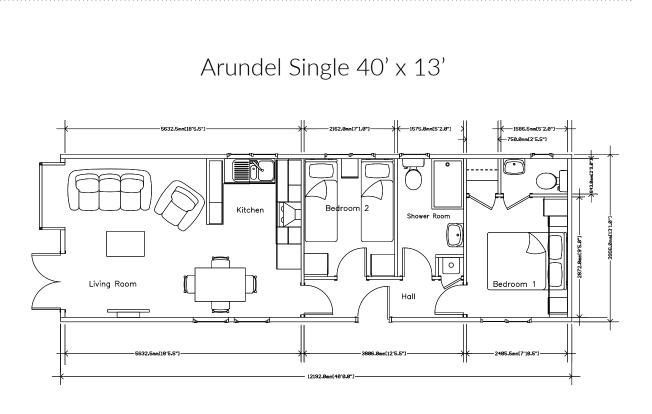




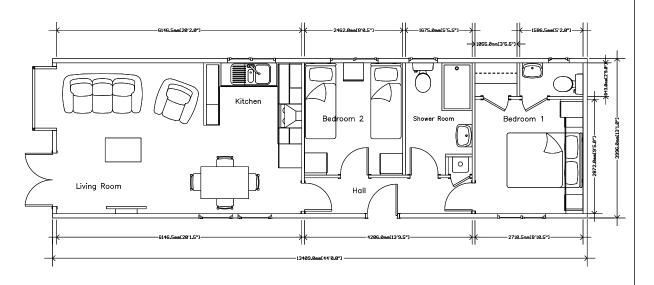








Arundel Single 44' x 13'





Stately-Albion Ltd, Unit 20, Darren Drive, Prince Of Wales Industrial Estate, Abercarn, Newport, NP11 5AR. Tel: 01495-244472 Fax: 01495-248939 Email: sales@stately-albion.co.uk

www.stately-albion.co.uk

Stirling

A beautifully traditional home equipped with all the comforts of modern day living.

101

-



The perfect place to spend your leisure time, the Stirling Lodge represents excellent value for money and incorporates all of the luxuries you have come to expect from a Stately-Albion lodge.

Light streams into the lounge, dining room and kitchen of the Stirling through the fully glazed frontage. Combined with the vaulted ceiling, you will have a leisure space to be cherished.

As a focal point, the lounge boasts a central clad feature wall designed to enhance the character of the room and yet functions to conceal your entertainment equipment and recess the fireplace. Complimenting the kitchen, we have included a tall unit featuring a raised worktop with glass shelves below.

As with all Stately-Albion homes, you can customise many aspects of the Stirling Lodge to create a home tailored to you!







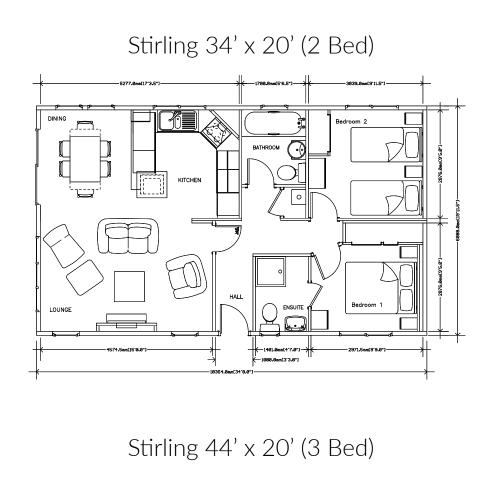


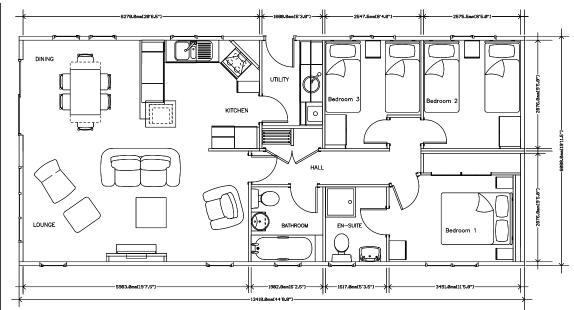






The Stirling has all the ingredients for the superior living experience.







Stately-Albion Ltd, Unit 20, Darren Drive, Prince Of Wales Industrial Estate, Abercarn, Newport, NP11 5AR. Tel: 01495-244472 Fax: 01495-248939 Email: sales@stately-albion.co.uk

www.stately-albion.co.uk

Warwick

Let a Stately Albion leisure home take the stress out of your life.



Stately-Albion has surpassed itself with this cleverly designed leisure home.

Available in a two or three bedroom layout, we are sure that in the Warwick we have answered all your requirements.

The open plan living area is divided from the kitchen via a low level wall, an attractive lounge suite and curtains will be sure to delight you. However should you require an alternative package, our friendly sales staff will always be pleased to help you make your selections.

The large kitchen diner has been well thought out with plenty of storage. Please request details from our sales staff about maybe upgrading your kitchen with our integrated appliances. The lounge enjoys plenty of light with large patio doors and full length windows, a glazed exterior door, gives a second entrance into the kitchen. The diner also enjoys full length windows which will ensure that you will always enjoy the view!

The bedrooms are very comfortable with the maximum storage that you can all rely on Stately Albion to provide.

As Europe's longest established manufacturer of park homes, you may be confident that once again Stately Albion have designed a home with you the customer in mind.





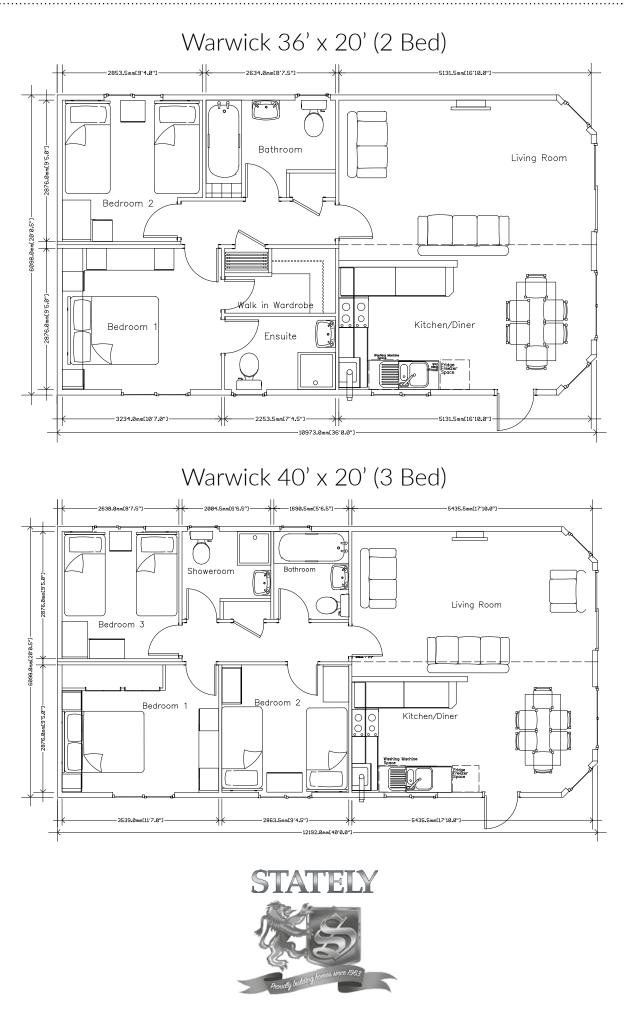












Stately-Albion Ltd, Unit 20, Darren Drive, Prince Of Wales Industrial Estate, Abercarn, Newport, NP11 5AR. Tel: 01495-244472 Fax: 01495-248939 Email: sales@stately-albion.co.uk

www.stately-albion.co.uk

Warwick Executive

O

Peace and tranquility with a modern elegant design



Stately-Albion have decided to design a Warwick with just that 'little bit more.'

What could we do to add to what we considered a superb lodge? Well we thought we would include everything that you have come to expect from our Warwick and add to the kitchen a velux window, an integrated wine cooler, glass feature shelves to the upgraded kitchen cabinets as a start.

How about the fully vaulted ceiling with feature glass to the front elevation? We are sure you will agree this is a welcome addition. A gable has been added to the exterior, just to add to the 'wow' factor that already existed.

The bedrooms are complimented with hi gloss furniture, in a colour of your choice. Full tiled bathroom complete with an opula shower bath and screen is also included.

We have more hidden extras in the Warwick Executive, can you spot them?







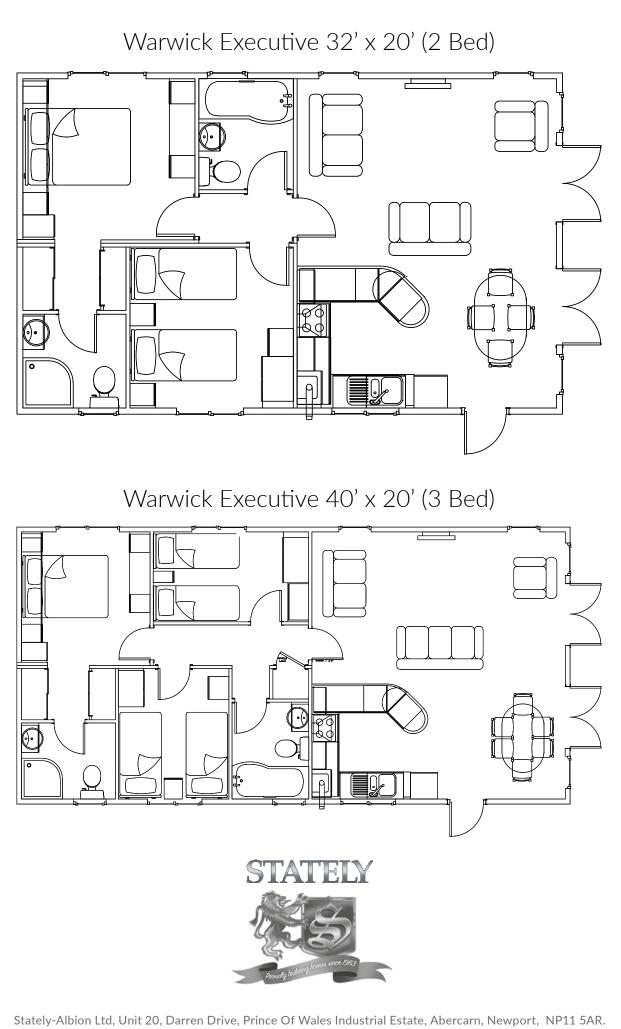
The Warwick Executive is the epitome of cutting edge contemporary design and functional living.











Tel: 01495-244472 Fax: 01495-248939 Email: sales@stately-albion.co.uk www.stately-albion.co.uk

.....

Salisbury } Executive {

Stylish yet comfortable, the perfect place to spend your leisure hours.



Following on from the success of the Salisbury, our design team have combined a selection of upgrades to enhance this innovative design.

Available in a 12', 13' and 14' wide layout, the Salisbury Executive features a number of outstanding design upgrades but without breaking the budget.

Floor to ceiling windows to the front elevation, a fully vaulted tongue and groove ceiling and a Velux window above the kitchen, combine to make this lodge as spacious as possible.

A high gloss, contemporary style kitchen, which is fully equipped with integrated appliances, is also included as standard in the 'Executive'.

The lodge incorporates a full size 1200mm shower as a free option in the main bathroom, together with fully tiled walls - STUNNING!

The master bedroom offers a selection of layouts which can either incorporate a full en-suite, a smaller cloakroom with WC and basin or simply more storage - whatever suits your needs.

A general upgrading of furniture and fabrics to both bedrooms, completes the picture for our new addition to the range.

As standard, Stately offer a selection of interior designed colour schemes, a fully flexible range of floor plans, as well as a choice of exterior claddings.

Our sales team would only be too happy to help you with your choices.

The Salisbury Executive has a distinctive modern look which exudes an elegant and relaxed warmth.









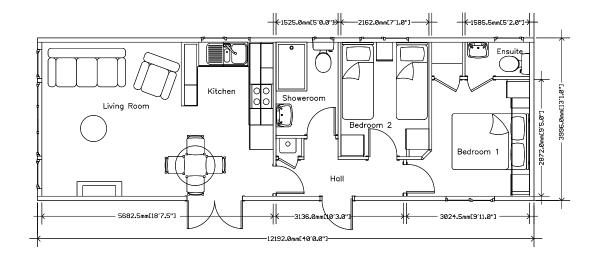




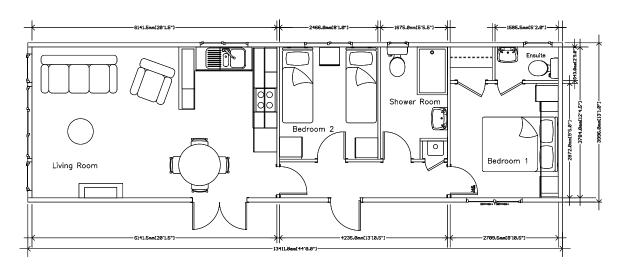




Salisbury Executive 40' x 13'



Salisbury Executive 44' x 13'





Stately-Albion Ltd, Unit 20, Darren Drive, Prince Of Wales Industrial Estate, Abercarn, Newport, NP11 5AR. Tel: 01495-244472 Fax: 01495-248939 Email: sales@stately-albion.co.uk

www.stately-albion.co.uk

Salisbury

The Salisbury is relaxed living at its most attractive

The D





The Salisbury is our pleasing new addition to our single sized lodges.

Cleverly thought out to allow the maximum space for you and your family to enjoy your leisure breaks, whilst also ensuring that your time is spent enjoying yourselves in this easily maintained home.

The large patio doors, which have a full length window to each side, flood light into the living area of this lovely lodge. Our designers have chosen a lively colour package for you to enjoy making your selections from. This also includes laminate flooring to the lounge, diner and kitchen area. The lounge also enjoys the benefit of an ultra modern fire suite. The fitted kitchen comes in a range of colours and has been carefully selected to meet all your requirements.

The white bathroom suite comes with a shower over the bath, which has a fully tiled shower area. A glass screen to the bath complements the room. The twin bedded guest room has ample storage, include fitted hat lockers over the beds. The master bedroom has plenty of fitted furniture, and also has over head lockers fitted above the double bed. The benefit of a half bathroom has been added to the master bedroom.

However you wish to spend your leisure time, Stately Albion are sure that they have once again come up with a lodge that is sure to delight you.



Our designers have chosen a lively colour package for you to enjoy making your selections from.



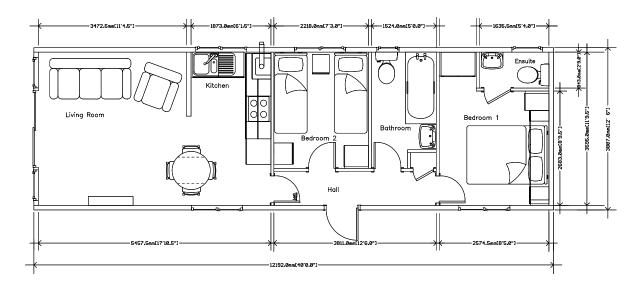




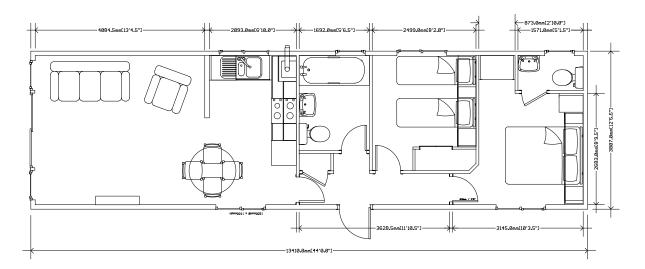




Salisbury 40' x 12'6



Salisbury 44' x 12'6





Stately-Albion Ltd, Unit 20, Darren Drive, Prince Of Wales Industrial Estate, Abercarn, Newport, NP11 5AR. Tel: 01495-244472 Fax: 01495-248939 Email: sales@stately-albion.co.uk

www.stately-albion.co.uk